

Sealed LED Strip Lights

- Rugged, IP66, IP67 and IP69K design for harsh indoor and outdoor applications
- \bullet Single-, dual-, or multicolored models for custom illumination, indication and more
- EZ-STATUS® models combine illumination and indication
- Hazardous location models for gas and dust environments



Advanced Solutions

- Eight lengths available from 145 to 1130 mm
- Hi/Lo/Off settings are controlled by the wiring
- Available in 6 colors to meet your application needs
- Dual-color and multicolor models controlled by two or three wires



Sturdy internal aluminum structure, encased in shatterproof, UV-stabilized, copolyester shell



Single-Color

Challenge

- Enclosed area is dark, making it hard for operators to see potential problems
- Machines are exposed to washdown procedures
- Light must not break during operation and cleaning

Solution

- Bright LED illumination is rated for 50,000 hours
- Hygienic, IP69K certified housing for food processing and washdown environments
- Rugged design with shatterproof copolyester shell can be installed directly inside of the machine without worry



		Typical					
Length (mm)	Cool White	Warm White	Red	Green	Blue	Yellow	Wattage* (Watts)
145	325	325	55	180	40	50	4
285	650	650	110	360	80	100	7
430	975	975	165	540	120	150	11
570	1300	1300	220	720	160	200	15
710	1625	1625	275	900	200	250	19
850	1950	1950	330	1080	240	300	22
990	2275	2275	385	1260	280	350	26
1130	2600	2600	440	1440	320	400	30

^{*}Typical operating wattage is measured at 24 V dc

Dual-Color


or Warm White

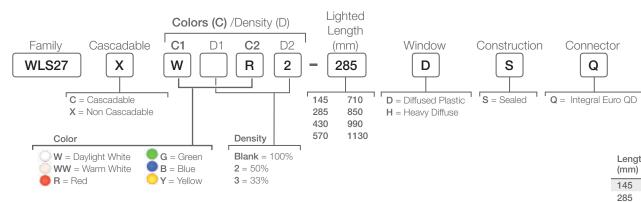
Challenge

- On large machines, it can take time to determine the source of a problem
- Once a problem is identified, high quality task lighting is required for troubleshooting

Solution

- Dual color lights alert operators to the machine condition and direct them to the location of the problem
- Allows operators to respond more quickly to status changes
- When the guard door opens, the light returns to white task lighting, providing clear visibility for troubleshooting





Cool Daylight	Red	Green	Blue	Yellow

Length		Typical Wattage*				
(mm)	White	Red	Yellow	Green	Blue	(Watts)
145	238	100	75	150	55	4
285	475	200	150	300	110	7
430	713	300	225	450	165	11
570	950	400	300	600	220	15
710	1188	500	375	750	275	18
850	1425	600	450	900	330	22
990	1663	700	525	1050	385	26
1130	1900	800	600	1200	440	30

^{*}Typical operating wattage is measured at 24 V dc



Illumination

Light up a space to increase productivity and improve worker ergonomics and safety.

- Low bay task lights bring extra light where needed when high bay or ceiling lights are insufficient or are blocked by structures
- Task lights provide bright, focused light for finer tasks at workstations
- Heavy-duty machine lights allow operators to see into machine enclosures to visually monitor machine processes

Indication

Use colored light to provide visual status updates.

- Tower lights and other indicators can change colors and/or flash when a change in status has occurred
- Let a manager know he or she is needed at a station
- Alert an operator that a machine has jammed or material needs to be refilled

Illumination + Indication

EZ-STATUS® models combine illumination and multiple indication capabilities in a single device.

- Promotes faster responses to status changes
- Improves ergonomics and limits wasted movement
- Reduces the risk of costly mistakes and accidents

Multicolor with EZ-STATUS®

Challenge

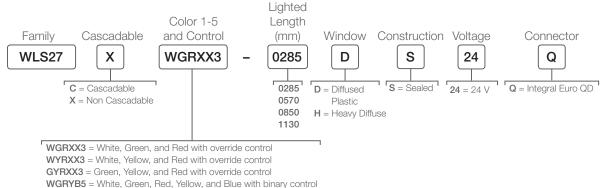
- At workstations, operators may not see tower lights unless they are looking up and in the general direction of the indicator
- Operators may tune out audible alarm cues
- Not seeing or hearing an alert right away slows response time

WGRXX6 = White, Green, and Red with I/O Block control WYRXX6 = White, Yellow, and Red with I/O Block control GYRXX6 = Green, Yellow, and Red with I/O Block control

Solution

- Multicolor task lights provide illumination during normal operation and offer a large variety of color options for status indication
- When an alert occurs, the task light turns a designated color, flooding the whole work space with that color





Length (mm)	Daylight White	Typical Wattage* (Watts)				
0285	650	185	400	125	570	7
0570	1300	370	800	250	1140	15
0850	1950	555	1200	375	1710	22
1130	2600	740	1600	500	2280	30

^{*}Typical operating wattage is measured at 24 V dc

Rugged, water-resistant IEC IP66, IEC IP67 design Slim, space-saving design for use in hazardous locations

Zone 2 Zone 1 Zone 0 Zone 0

Models with 2.0 (6.3 ft) ITC-ER cable and unterminated tinned leads:
Gas & Vapors: Class | Zone 2 | IC T4 / Class | Div 2 Groups ABCD T4
Dust: Class || Zone 22 | IIC T135°C / Class || Div 2 Groups FG T4

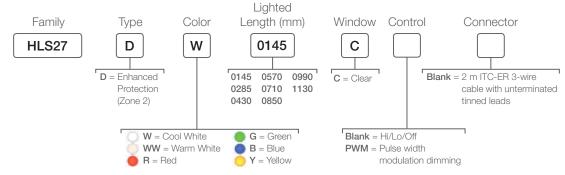
Class III Div 1 and Div 2 T4



HLS27 Hazardous Location

- Certified for use in Class I Division 2, Class II Division 2, Class III Division 1 & 2, and Zone 2 & 22 locations
- Slim, space-saving design opens mounting possibilities and limits obstruction
- IP66, IP67 construction for installation in indoor, outdoor and washdown environments
- Single- and dual-color models for advanced signaling, inspection and other applications
- Custom brackets make mounting easy and protect against impact
- Intensity control via Hi/Lo/Off wiring or PWM dimming

Single-Color



	Lumens (Typical @ 25 °C)						Typical
Length (mm)	Cool White	Warm White	Red	Green	Blue	Yellow	Wattage* (Watts)
145	375	375	65	205	45	55	4
285	750	750	130	410	90	110	7
430	1125	1125	195	615	135	165	11
570	1500	1500	260	820	180	220	15
710	1875	1875	325	1025	225	275	19
850	2250	2250	390	1230	270	330	22
990	2625	2625	455	1435	315	385	26
1130	3000	3000	520	1640	360	440	30

^{*}Typical operating wattage is measured at 24 V dc

Challenge

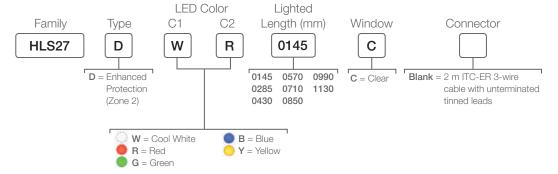
- Visibility is critical for visual inspection of product and machine performance in flexographic printing
- The presence of inks and solvents qualifies the machine area as Class I Division 2

Solution

- HLS27 provides bright light so operators can verify print quality
- The slim design easily fits in the machine without obstructing the equipment or view
- Eight length options allow the HLS27 to fit across different material sizes
- Dimming options give the operator control of intensity and provide additional energy savings



Dual-Color



	L	Typical				
Length (mm)	Daylight White	Red	Green	Blue	Yellow	Wattage* (Watts)
145	275	115	175	65	85	4
285	550	230	350	130	170	7
430	825	345	525	195	255	11
570	1100	460	700	260	340	15
710	1375	575	875	325	425	19
850	1650	690	1050	390	510	22
990	1925	805	1225	455	595	26
1130	2200	920	1400	520	680	30

^{*}Typical operating wattage is measured at 24 V dc

Brackets




LMBHLS270

LMBHLS27S



WLS27 HLS27



Supply Voltage Single-, Dual-color, HLS27 models: 12 to 30 V dc Multicolor models: 24 V dc Construction Clear anodized aluminum inner housing All WLS27 models: FDA-grade copolyester outer housing HLS27 models: UV stabilized polycarbonate outer housing Operating/Storage Single-, Dual-color, HLS27 models: -40 to +70 °C (-40 to +158 °F) Temperature Multicolor models: -40 to +50 °C (-40 to +122 °F) Connections All WLS27 models: Integral 4-pin M12 quick disconnect fitting (4-pin connecting cordset required) HLS27 models: 2.0 m (6.3 ft) ITC-ER cable with unterminated tinned leads **Environmental Rating** All WLS27 models: IEC IP66, IP67, IP69K per DIN 40050 HLS27 models: IEC IP66, IEC IP67 Vibration and Vibration 10-55 Hz 1.0 mm p-p amplitude per IEC 60068-2-6 Mechanical Shock Shock 15G 11 ms duration, half sine wave per IEC 60068-2-27







LMBWLS27U



LMBWLS27T

Stainless steel



(not sealed-IP50)



IP69K Washdown Cables

Certifications



M12 Euro-Style Washdown Straight connector models only

M12 Euro-Style Double-ended (straight male/straight female connectors)

MQDC-WDSS-0406 2 m (6.5') MQDC-WDSS-0415 5 m (15') MQDC-WDSS-0430 9 m (30')

4-Pin

MQDEC-WDSS401SS 0.3 m (1') MQDEC-WDSS403SS

1 m (3') MQDEC-WDSS406SS 2 m (6.5')

Standard Cables

M12 Euro-Style Straight connector models listed; for right-angle, add RA to the end of the model number (example, MQDC-406RA)

M12 Euro-Style Double-ended (straight male/ straight female connectors)

M12/Euro-Style Cordsets Splitter

MQDC-406 2 m (6.5') MQDC-415 5 m (15') MQDC-430 9 m (30')

4-Pin

MQDEC-401SS 0.3 m (1') MQDEC-403SS 1 m (3') MQDEC-406SS 2 m (6.5')

CSB-M1241M1241 0.3 m (1') male trunk; 2 x 0.3 m (1') female branches











LMBWLS27SP

LMBWLS27H

Stainless steel



